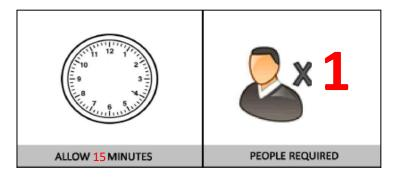


Imported by Amart Furniture Pty Ltd, Brisbane QLD Australia. For any assistance with assembly or for missing parts please phone Amart Furniture, Customer Service Free call 1800 351 084

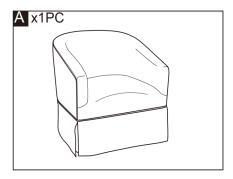
PRE-ASSEMBLY PREPARATION

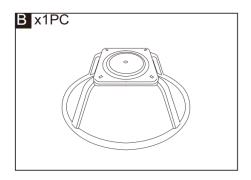
Before you start:

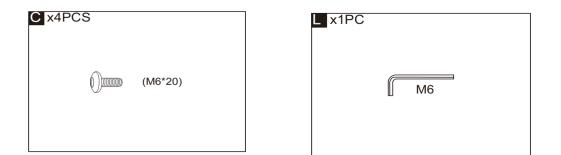
- 1. Choose a clean, level, spacious assembly area. Avoid hard surfaces that may damage the product
- 2. Take care when lifting. Product should be assembled as near as possible to the point of use
- 3. Ensure that you have all required contents for complete assembly
- 4. Always read the assembly instructions carefully before beginning assembly.
- 5. Keep all hardware parts and packaging out of reach of small children.
- 6. Do not over tighten the screws and bolts as this may damage the threads

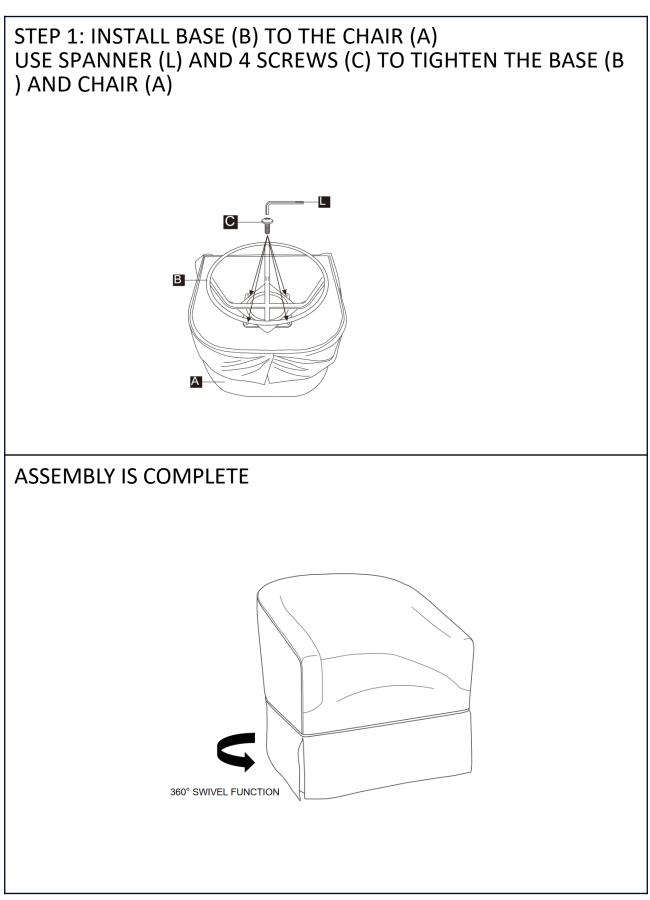


PARTS LIST









CARE AND MAINTENANCE

CHAIRS AND STOOLS

- Do not:
 - Use chair/stool as a ladder
 - Climb on the chair/stool
 - Stand on the foot-rest of the chair, as this could lead to the stool becoming unbalanced and overturning

OTTOMANS, BENCHES AND ACCENT CHAIRS

- Do not:
 - Use this product as a step stool or ladder
 - Failure to follow this warning could result in injury